

More Precision

optoNCDT // Laser displacement sensors (triangulation)



High precision laser sensors in miniature design optoNCDT 1220 / 1320 / 1420

designed for advanced



Best in Class:

Compact, precise and faster

The optoNCDT 1x20 laser sensors are among the best in their class. The sensors offer a unique combination of speed, size and performance. The laser sensors are used for the precise measurement of displacement, distance and position in all fields of automation technology, such as machine building, 3D printers and robotics.

The optoNCDT 1x20 sensors use an intelligent surface control feature. The Active Surface Compensation (ASC) ensures stable measurement results regardless of changing colors or brightness of the target surface.

Ideal for industrial series applications

Different output signals enable the sensor to be integrated into plant and machine control systems. As well as analog voltage and current outputs, a digital RS422 interface provides distance information from the sensor.

Due to the universal setting and evaluation possibilities, the optoNCDT 1x20 sensors meet all the requirements for use in industrial series and OEM applications.

Model	Technology	Measuring range	Repeatability	Linearity
optoNCDT 1220		10 - 500 mm	1 <i>µ</i> m	0.10 %
optoNCDT 1320		10 - 500 mm	1 <i>µ</i> m	0.10 %
optoNCDT 1420		10 - 500 mm	0.5 <i>µ</i> m	from 0.08 %
optoNCDT 1420LL		10 - 50 mm	0.5 <i>µ</i> m	from 0.08 %
optoNCDT 1420CL1		10 - 50 mm	0.5 <i>µ</i> m	from 0.08 %

Highest precision in a minimum of space

Compact size combined with low weight opens up new fields of application. The selectable connector type, i.e. cable or pigtail, together with compact size reduce the sensor installation effort to a minimum.

Now even more powerful!

The optoNCDT 1x20 sensors have been optimized for industrial series use. Furthermore, the robust IP67 sensor housing allows use in industrial environments, even with high accelerations. A high-performance D/A converter enables 16 bit resolution at the analog output. Therefore, the sensor achieves even more precise measurement results. With the doubled measuring rate, even faster measurements can now be performed.




Application examples



Dimension control of turned parts



Monitoring the expansion of battery cells



Distance control of print heads

Laser point - optoNCDT 1320

Model		ILD1320-10	ILD1320-25	ILD1320-50	ILD1320-100	ILD1320-200	ILD1320-500		
Measuring range		10 mm	25 mm	50 mm	100 mm	200 mm	500 mm		
Start of measuring range	20 mm	25 mm	35 mm	50 mm	60 mm	100 mm			
Mid of measuring range		25 mm	37.5 mm	60 mm	100 mm	160 mm	350 mm		
End of measuring range		30 mm	50 mm	85 mm	150 mm	260 mm	600 mm		
Measuring rate [1]		5 adjustable stages: 4 kHz / 2 kHz / 1 kHz / 0.5 kHz / 0.25 kHz							
Linearity [2]		$< \pm 10 \mu m$ $< \pm 25 \mu m$ $< \pm 50 \mu m$			$<\pm100\mu{ m m}$	$<\pm200\mu{\rm m}$	$< \pm 600 \mu m \dots \pm 1200 \mu m$		
		< ±0.10 % FSO < ±0.12 ±0.24 % FSO							
Repeatability [3]		1 <i>µ</i> m	2.5 <i>µ</i> m	5 <i>µ</i> m	10 <i>µ</i> m	20 <i>µ</i> m	50 µm		
Temperature stability [4]			±0.015 % FSO / K			±0.01 % FS0	D/K		
	SMR	90 x 120 <i>µ</i> m	100 x 140 µm	90 x 120 μm					
	MMR	45 x 40 μ m	120 x 130 µm	230 x 240 µm	750 x 1100 μm	750 x 1100 μm	750 x 1100 μm		
Light spot diameter ^[5]	EMR	140 x 160 μ m	390 x 500 µm	630 x 820 µm					
	smallest Ø	45 x 40 μm with 24 mm	55 x 50 μm with 31 mm	70 x 65 μm with 42 mm	-	-			
Light source		Semiconductor laser < 1 mW, 670 nm (red)							
Laser class		Class 2 in accordance with IEC 60825-1: 2014							
Permissible ambient light [6]		30,000 lx 20,000 lx 7,500 lx					7,500 lx		
Supply voltage		11 30			11 30 VDC				
Power consumption		<			< 2 W (24 V)				
Signal input			1 x HTL laser	on/off; 1 x HTL mul	tifunction input: trigg	ger in, zero setting, t	each		
Digital interface [7]			l	RS422 (16 bit) / Ethe	erCAT / PROFINET /	EtherNet/IP			
Analog output			4 2	0 mA (16 bit, freely	scalable within the r	neasuring range)			
Switching output				1 x error out	tput: npn, pnp, push pull				
Connection		integrated cable 3 m, open ends, minimum bending radius 30 mm (fixed installation)							
Installation		Screw connection via two mounting holes							
Temperature range	Storage	-20 +70 °C (non-condensing)							
Temperature range Operation		0 +50 °C (non-condensing)							
Shock (DIN EN 60068-2-27)			15 g / 6 ms in 3 axes, 1000 shocks each						
Vibration (DIN EN 60068-2-6	6)	20 g / 20 \dots 500 Hz in 3 axes, 2 directions and 10 cycles each							
Protection class (DIN EN 60	529)	IP67							
Material		Aluminum housing							
Weight		approx. 30 g (without cable), approx. 145 g (incl. cable)							
Control and indicator eleme	nts ^[8]	Select button: zero, teach, factory settings; web interface for setup with defined presets; 2 x color LEDs for power / status							

Control and indicator elements ^[8] Select button: zero, teach, factory settings; web interface for setup with defined presets; 2 x color LEDs for power / status

^[1] Factory setting 2 kHz, modifying the factory setting requires the IF2001/USB converter (see accessories)

^[2]FSO = Full Scale Output; the specified data apply to white, diffuse reflecting surfaces (Micro-Epsilon reference ceramic for ILD sensors)

^[3] Measuring rate 1 kHz, median 9

^[4] The specified value is only achieved by mounting on a metallic sensor holder. Good heat dissipation from the sensor to the holder must be ensured.

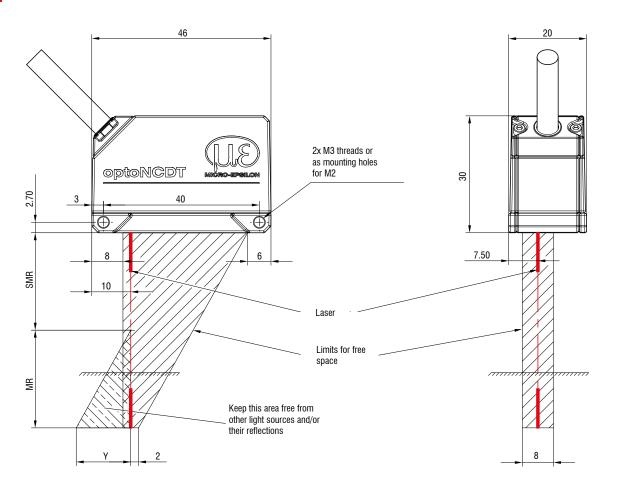
 $^{(5)}\pm$ 10 %; SMR = Start of measuring range; MMR = Mid of measuring range; EMR = End of measuring range

^[6] Illuminant: light bulb

^[7] For EtherCAT, PROFINET and EtherNet/IP, connection via interface module is required (see accessories)

 $^{\rm [8]}\mbox{Access to web interface requires connection to PC via IF2001/USB}$ (see accessories)

Dimensions optoNCDT 1220 / 1320 / 1420

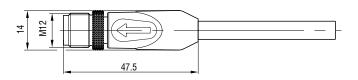


MR	SMR	Y
10	20	10
25	25	21
50	35	28
100	50	46
200	60	70
500	100	190

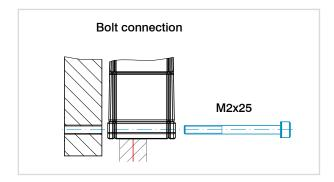
(Dimensions in mm, not to scale)
$$\label{eq:masser} \begin{split} \text{MR} &= \text{measuring range; SMR} = \text{start of measuring range;} \end{split}$$

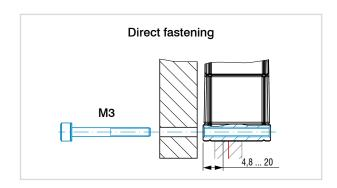
MMR = mid of measuring range; EMR = end of measuring range

Connector (sensor side)



Installation options





Accessories for optoNCDT 1220/1320/1420

Power supply unit

PS2020 (power supply 24 V / 2.5 A, input 100 - 240 VAC, output 24 VDC / 2.5 A, mounting onto symmetrical standard rail 35 mm x 7.5 mm, DIN 50022)

Protective film

Transparent protective film 32 x 11 mm for ILD1x20

Scope of supply

- ILD1x20 sensor
- I Assembly instructions
- 1 digital calibration protocol accessible via web interface
- Accessories (2x M2 screws and 2 washers)

Article designation

		Laser class No indication: class 2 (standard) CL1: Class 1 (only with ILD1420)		
	Laser type No indication: Red laser point (standard) LL: Laser Line (only with ILD1420)			
Measu	ring range in mm			
		acement sensor for OEM and serial applications gulation displacement sensor		

ILD1420: Smart laser triangulation displacement sensor

Connection possibilities optoNCDT 1220 / 1320 / 1420

Sensors with integrated cable

Cable diameter:	5.40 ±0.2 mm
Drag chain:	no
Robot:	no
Temperature range:	-25 105 °C (moving)
	-40 105 °C (not moving)
Bending radius:	> 27 mm (fixed installation)
	

> 54 mm (dynamic)

Sensor	Cables	Туре		Connection possibilities and accessories	
ILD1220-xx	Integrated cable Length 2 m			Supply voltage connection Power supply unit PS2020 Interface module of RS422 to USB	
ILD1320-xx ILD1420-xx ILD1420-xxLL	Integrated cable Length 3 m	Open ends		IF2001/USB IC2001/USB Interface module for Industrial Ethernet connection IF2035-PROFINET IF2035-EIP IF2035-EtherCAT	

Drag-chain suitable extension and adapter cables

Cable diameter:	6.0 ±0.2 mm
Drag chain:	yes
Robot:	no (optional on request)
Temperature range:	-40 90 °C
Bending radius:	> 30 mm (fixed installation)
	> 60 mm (dynamic)

Sensor	Cables	Туре	Connection possibilities and accessories	
	Extension cable pigtail Length 3 m / 6 m / 10 m / 15 m Art. no. Designation 29011067 PCF1420-3/l 29011068 PCF1420-6/l 29011069 PCF1420-10/l 29011070 PCF1420-15/l 29011071 PCF1420-3/U 29011072 PCF1420-6/U 29011073 PCF1420-6/U 29011074 PCF1420-15/U	Open ends	Supply voltage connection Power supply unit PS2020 Interface module of RS422 to USB IF2001/USB IC2001/USB Interface module for Industrial Ethernet connection IF2035-PROFINET IF2035-EIP IF2035-EtherCAT	1
ILD1420-xx ILD1420-xxLL	Adapter cable for PC interface card Length 3 m / 6 m / 10 m Art. no. Designation 29011079 PCF1420-3/IF2008 29011088 PCF1420-6/IF2008 29011089 PCF1420-10/IF2008	Sub-D	Interface card for synchronous data acquisition IF2008PCIe / IF2008E 4-fold interface module from RS422 to USB IF2004/USB)
	Adapter cable for sensor calculationLength 3 m / 6 m / 9 mArt. no.Designation29011171PCF1420-3/C-Box29011172PCF1420-6/C-Box29011170PCF1420-9/C-Box	Sub-D	 Controller for D/A conversion and evaluation of up to 2 sensor signals Dual Processing Unit	l
	Adapter cable for sensor calculationLength 2 mArt. no.Designation29011149PCE1420-2/M12	M12	Interface module for Ethernet connection of up to 8 sensors IF2008/ETH	

Other cables

Cable diameter:	6.7 mm
Drag chain:	yes
Robot:	no
Temperature range:	-40 80 °C
Bending radius:	> 27 mm (fixed installation)
	> 51 mm (dynamic)

Cables Input Туре Connection possibilities and accessories Adapter cable for the connection of two Interface card for synchronous data acquisition sensors per Sub-D connector Length 0.1 m IF2008PCle / IF2008E Designation IF2008-Y-adapter cable 2 x Sub-D Art. no. 2901528 Sub-D (PCF1420-x/ 4-fold interface module from RS422 to USB IF2008) IF2004/USB

Sensors and Systems from Micro-Epsilon



Sensors and systems for displacement, distance and position



Optical micrometers and fiber optics, measuring and test amplifiers



Sensors and measurement devices for non-contact temperature measurement



Color recognition sensors, LED analyzers and inline color spectrometers



Measuring and inspection systems for metal strips, plastics and rubber



3D measurement technology for dimensional testing and surface inspection



MICRO-EPSILON Headquarters Koenigbacher Str. 15 · 94496 Ortenburg / Germany Tel. +49 (0) 8542 / 168-0 · Fax +49 (0) 8542 / 168-90 info@micro-epsilon.com · www.micro-epsilon.com