

More Precision

optoNCDT // Laser displacement sensors (triangulation)



optoNCDT 23x0

High precision laser sensors

from page 34



Model	Technology	Measuring range	Repeatability	Linearity
optoNCDT 2300		2 - 300 mm	0.03 <i>µ</i> m	from 0.02 %
optoNCDT 2300BL		2 - 50 mm	0.03 <i>µ</i> m	from 0.02 %
optoNCDT 2300LL		2 - 50 mm	0.1 <i>µ</i> m	from 0.02 %
optoNCDT 2300-2DR		2 mm	0.03 µm	from 0.03 %
optoNCDT 2310		10 - 50 mm	0.5 <i>µ</i> m	from 0.03 %

optoNCDT 17x0 optoNCDT 1910

Laser sensors for special measurement tasks

from page 46

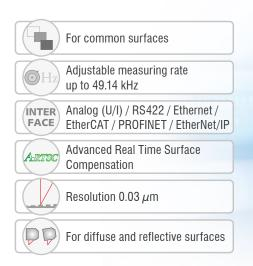


Model	Technology	Measuring range	Repeatability	Linearity
optoNCDT 1750BL		2 - 750 mm	0.8 <i>µ</i> m	from 0.06 %
optoNCDT 1750-DR		2 - 20 mm	0.1 <i>µ</i> m	0.08 %
optoNCDT 1710		50 mm	from 7.5 µm	0.10 %
optoNCDT 1710BL		50 / 1000 mm	7.5 μm	from 0.10 %
optoNCDT 1760		1000 mm	from 7.5 μ m	0.10 %
optoNCDT 1910		500 / 750 mm	from 20 µm	0.07 %

Highly dynamic laser sensors with high precision optoNCDT 2300

optoNCDT

optoNCDT



The optoNCDT 2300 sensors form the high-end segment of Micro-Epsilon laser sensors. The entire electronics is integrated in a compact sensor housing which is a worldwide unique feature of this sensor class. The high-precision laser sensor has an adjustable measuring rate of 49.14 kHz and is used for particularly fast applications, such as monitoring vibrations or measurements on challenging surfaces. It is used on diffuse reflective surfaces and for directly reflecting surfaces when equipped with the special alignment feature.

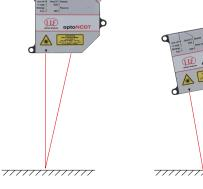
User-friendly web interface for easy operation

The optoNCDT 2300 laser sensors can be operated via a web interface which offers multiple possibilities in order to process measured values and signals, e.g., peak selection, filter and masking of the video signal.

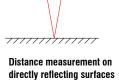
Fast exposure control for demanding surfaces

The new A-RTSC (Advanced Real Time Surface Compensation) feature is a development based on the proven RTSC technology and, with its improved dynamic range, enables more precise real time surface compensation during the measurement process. This means the sensor is not influenced by rapidly changing surface reflections and provides stable measurement results.

Model	Technology	Measuring range	Repeatability	Linearity	
optoNCDT 2300		2 - 300 mm	0.03 <i>µ</i> m	from 0.02 %	
optoNCDT 2300BL		2 - 50 mm	0.03 <i>µ</i> m	from 0.02 %	
optoNCDT 2300LL		2 - 50 mm	0.1 <i>µ</i> m	from 0.02 %	
optoNCDT 2300-2DR		2 mm	0.03 <i>µ</i> m	from 0.03 %	
optoNCDT 2310		10 - 50 mm	0.5 <i>µ</i> m	from 0.03 %	
Quer no ine					



Distance measurement on diffuse reflecting surfaces






High precision distance measurement on directly reflecting surfaces

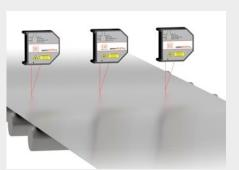
Versatile use

The optoNCDT 2300 sensors can be operated in several measurement modes: in standard mode for distance measurement on diffusely reflecting materials. In addition, the sensors can be used for distance measurement on reflective and shiny surfaces (direct reflection).

Application examples



Distance measurement of coated glass



Planarity testing of metal strips

Testing the radial run out of rollers

Technical data optoNCDT 2300



Laser-Line - optoNCDT 2300LL

Model		ILD2300-2LL	ILD2300-10LL	ILD2300-20LL	ILD2300-50LL
Measuring range ^[1]		2 (2) mm	10 (5) mm	20 (10) mm	50 (25) mm
Start of measuring range [1]		24 (24) mm	30 (35) mm	40 (50) mm	45 (70) mm
Mid of measuring range [1]		25 (25) mm	35 (37.5) mm	50 (55) mm	70 (82.5) mm
End of measuring range [1]		26 (26) mm	40 (40) mm	60 (60) mm	95 (95) mm
Linearity [2]		$<\pm0.6\mu\text{m}$	$<\pm 2\mu m$	$< \pm 4\mu\text{m}$	$<\pm10\mu{ m m}$
		< ±0.03 % FSO	< ±0.02 % FSO	< ±0.02 % FSO	< ±0.02 % FSO
Resolution [3]		0.03 <i>µ</i> m	0.15 <i>µ</i> m	0.3 <i>µ</i> m	0.8 <i>µ</i> m
	SMR	85 x 240 μm	120 x 405 μm	185 x 485 μm	350 x 320 μ m
Light spot diameter ^[4] MMR EMR		24 x 280 μm	35 x 585 µm	55 x 700 μm	70 x 960 μm
		64 x 400 μm	125 x 835 μm	195 x 1200 µm	300 x 1940 μm
Material Die-cast zinc housing					

 $^{\left[1\right]}$ Value in brackets applies for a measuring rate of 49.14 kHz

^[2]FSO = Full Scale Output

The specified data apply to white, diffuse reflecting surfaces (Micro-Epsilon reference ceramic for ILD sensors) ^[3] Measuring rate 20 kHz ^[4] \pm 10 %; SMR = Start of measuring range; MMR = Mid of measuring range; EMR = End of measuring range



Direct reflection - optoNCDT 2300-2DR

Model		ILD2300-2DR/BL		
Measuring range ^[1] 2 (1) mm		2 (1) mm		
Start of measuring range [1]		9 (9) mm		
Mid of measuring range [1]		10 (9.5) mm		
End of measuring range [1]		11 (10) mm		
Lippority [2]		$<\pm0.6\mu$ m		
Linearity ^[2]		< ±0.03 % FSO		
Resolution [3]		0.03 <i>µ</i> m		
Temperature stability [4]		±0.01 % FSO / K		
S		21.6 x 25 <i>µ</i> m		
Light spot diameter [5]	MMR	8.5 x 11 <i>µ</i> m		
	EMR	22.4 x 23.7 µm		
Light source		Semiconductor laser <1 mW, 405 nm (blue violet)		
Power consumption		< 2 W (24 V)		
Connection		integrated pigtail 0.25 m with 14-pin cable connector, min. bending radius 30 mm when firmly installed; optional extension to 3 m / 10 m possible (see accessories for suitable connection cables)		
Material		Aluminum housing		
Weight		approx. 400 g (incl. pigtail)		
¹]Value in brackets applies for a mo				

^[1]Value in brackets applies for a measuring rate of 49.14 kHz

^[2] The specified data apply to directly reflecting surfaces; FSO = Full Scale Output

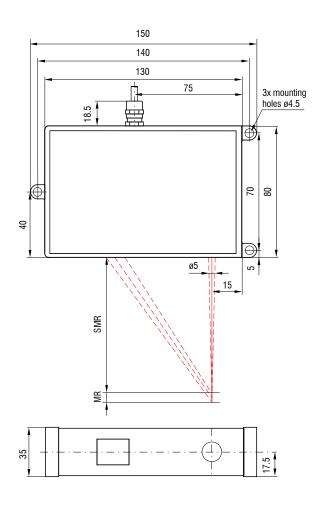
^[3] Measuring rate 20 kHz

^[4] Relates to digital output in mid of measuring range ^[5] ± 10 %; SMR = Start of measuring range; MMR = Mid of measuring range; EMR = End of measuring range Light spot diameter determined with point-shaped laser with Gaussian fit (full 1/e² width)

Dimensions optoNCDT 2300

optoNCDT 2310 / Measuring ranges 10/20/40

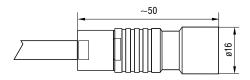
optoNCDT 2300-2DR

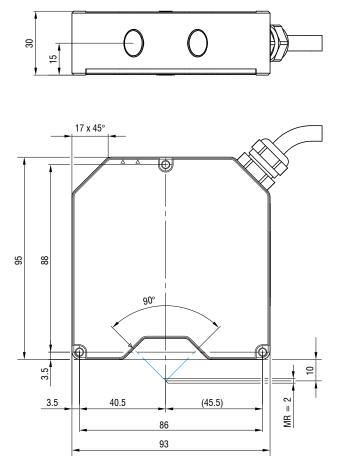


MR	SMR	MMR	EMR
10	95	100	105
20	90	100	110
40	175	195	215

(Dimensions in mm, not to scale) $MR = measuring \ range; \ SMR = start \ of \ measuring \ range$ MMR = mid of measuring range; EMR = end of measuring range

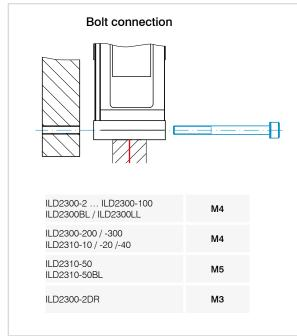
Connector (sensor side)

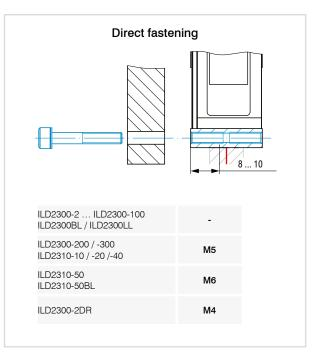




Installation options

Housings M and L





Accessories for optoNCDT 2300/2310

Power supply unit

PS2020 (power supply 24 V / 2.5 A, input 100 - 240 VAC, output 24 VDC / 2.5 A, mounting onto symmetrical standard rail 35 mm x 7.5 mm, DIN 50022)

Mounting plate

for easy alignment of the DR models

Protective housings

see page 62

Article designation

ILD2300-	6	LL	3R		
			Laser class No indication: class 2 (standard) 3R: class 3R (on request)		
		Laser type No indication: Red laser point (standard) LL: Laser Line BL: Blue Laser DR: Direct Reflection			
	Measuring range in mm				
Series					

ILD2300: Highly dynamic laser sensor in the 50 kHz class

ILD2310: Laser sensors with small measuring range and large offset distance

Scope of supply

- 1 sensor ILD23x0 with 0.25 m connection cable and cable socket
- 2 laser warning signs according to IEC standard
- RJ45 short-circuit plug

Connection possibilities optoNCDT 2300

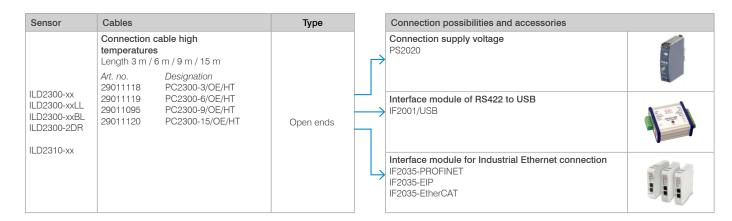
Drag-chain suitable extension and adapter cables

Cable diameter:	max. 7.5 mm
Drag chain:	ја
Robot:	no
Temperature range:	-40 70 °C (moving / not moving)
Bending radius:	> 90 mm (fixed installation / dynamic / drag chain)

Sensor	Cables	Туре	Connection possibilities and accessories	
	Extension cable pigtail Length 3 m / 6 m / 9 m / 15 m Art. no. Designation 2901717 PC2300-3/OE 2901760 PC2300-6/OE 2901761 PC2300-9/OE 2901762 PC2300-15/OE	Open ends	Supply voltage connection Power supply unit PS2020 Interface module of RS422 to USB IF2001/USB Interface module for Industrial Ethernet connection IF2035-PROFINET IF2035-EIP IF2035-EtherCAT	
ILD2300-xx ILD2300-xxLL ILD2300-xxBL ILD2300-2DR	Adapter cable for PC interface cardLength 3 m / 6 mArt. no.Designation2901728PC2300-3/IF20082901729PC2300-6/IF2008	Sub-D	Interface card for synchronous data acquisition IF2008PCIe / IF2008E 4-fold interface module from RS422 to USB IF2004/USB	
ILD2310-xx	Adapter cable for sensor calculation Length 3 m / 6 m / 9 m Art. no. Designation 29011031 PC2300-3/C-Box/RJ45 29011044 PC2300-6/C-Box/RJ45 29011045 PC2300-9/C-Box/RJ45	Sub-D	 Controller for D/A conversion and evaluation of up to 2 sensor signals Dual Processing Unit	
	Adapter cable for sensor calculationLength 2 mArt. no.Designation29011279PCE2300-3/M12	M12	Interface module for Ethernet connection of up to 8 sensors IF2008/ETH	
	Adapter cable Sub-D for EtherCATLength 3 m / 6 mArt. no.Designation2901661PC2300-3/SUB-D2901976PC2300-6/SUB-D	Sub-D	Signal output Ethernet, EtherCAT, RS422 to PC or PLC PC2300-0,5Y Connection cable ILD2300	

Connection cable for high temperature

Cable diameter:	max. 7.5 mm
Drag chain:	no
Robot:	no
Temperature range:	-55 250 °C (moving)
	-90 250 °C (not moving)
Bending radius:	> 40 mm (fixed installation)
	> 75 mm (dynamic)



Connection cable for EtherCAT operation


Cable diameter:	max. 7.5 mm
Drag chain:	yes
Robot:	no
Temperature range:	-40 70 °C (moving / not moving)
Bending radius:	> 90 mm (fixed installation / dynamic / drag chain)

Input	Cables	Туре	Connection possibilities and accessories
Sub-D (PC2300-x/ Sub-D)	Adapter cable for EtherCAT Length 0.5 m Art. no. Designation 2901693 PC2300-0,5Y Connection cable ILD2300	Open ends & RJ45	Signal output EtherCAT & Ethernet

Accessories optoNCDT


IF2035: Interface module for Industrial Ethernet connection

- Connection of RS422 or RS485 interfaces to PROFINET / Ethernet/ IP / EtherCAT
- Synchronization output for RS422 sensors
- 2 network connections for different network topologies
- Data rate up to 4 MBaud
- 4-fold oversampling (with EtherCAT)
- Ideal for confined spaces due to a compact housing and DIN rail mounting



IF2008PCIe/IF2008E: Interface card for synchronous data acquisition

- IF2008PCIe Basic PCB: 4 digital signals and 2 encoders
- IF2008E Expansion board: 2x digital signals, 2x analog signals and 8x I/O signals
- Absolutely synchronous data acquisition for multi-channel applications (e.g. for planarity or thickness measurement)



Dual Processing Unit: Controller for D/A conversion and evaluation of up to 2 sensor signals

- Fast D/A conversion (16 bit, with a maximum of 100 kHz) of 2 digital input signals or calculation of 2 digital sensor signals
- Averaging functions and calculation of thickness, step, diameter, ovality and radial run out
- Trigger input
- Multi-function output
- Measurement value output via Ethernet, USB, analog output 4 ... 20 mA/0 ... 5 V / 0 ... 10 V / ±5 V / ±10 V (scalable via web interface)
- 2x switching outputs for sensor or Dual Processing Unit status
- Parallel data output via three output interfaces
- Two filter possibilities
- Post-linearization of measured values or calculated values
- Easy parameter setting via web interface (controller and sensors)



Ethernet

IF2008/ETH: Interface module for Ethernet connection of up to 8 sensors

- Integration of eight sensors or encoders with RS422 interface in Ethernet network
- Four programmable switching in-/outputs (TTL and HTL logic)
- Fast data acquisition and output up to 200 kHz
- Simple parameter set up via web interface



IC2001/USB Single-channel converter cable RS422/USB

- Conversion from RS422 to USB
- 5-core interface cable without outer shield
- Easy sensor connection via USB
- Supports baud rates from 9.6 kBaud to 1 MBaud
- Ideal for integration into plant and machinery




IF2001/USB: Interface module from RS422 to USB

- Conversion from RS422 to USB
- Signals and functions such as laser on/off, switch signals and function output
- Supports baud rates from 9.6 kBaud to 12 MBaud
- Robust aluminum housing
- Easy sensor connection via screw terminals (plug and play)
- Parameter setting (converter and sensors) via software



IF2004/USB: 4-fold interface module from RS422 to USB

- Conversion of 4 digital signals (RS422) to USB
- 4x trigger inputs, 1x trigger output
- Synchronous data acquisition
- Parameter setting (converter and sensors) via software



Connection of 4 sensors via IF2008-Y-adapter cable

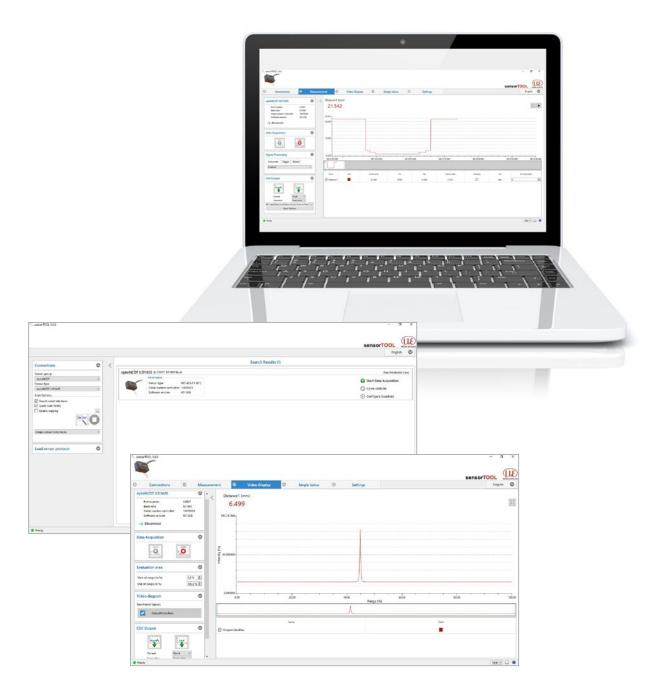
Protective housings for demanding environments **optoNCDT**

SGH & SGHF models				
Protective housing Size S		Protective housing Size M		SGHF-HT model
SGH	SGHF	SGH	SGHF	
500 - mm 		100 - mm 	THE WORK	
(140 x 140 x 71 mm)		(180 x 140 x 71 mm)		(260 x 180 x 154 mm)
Water-resistant housing protects the sensor from solvents and detergents.	Ideal with high ambient temperatures. The integrated air cooling of the housing offers	Water-resistant housing protects the sensor from solvents and detergents.	Ideal with high ambient temperatures. The integrated air cooling of the housing offers	Water-cooled protective housing with window and compressed-air connection for measurement tasks in ambient temperatures up to 200 °C.
	optimum protection for the sensor.		optimum protection for the sensor.	Maximum temperature of cooling water T(max) = 10 °C Minimum water flow rate Q(min) = 3 liters/min
Size S suitable for		Size M suitable for		Suitable for
ILD1750-20BL		ILD1750-500BL		ILD1710-50 / -50BL
ILD1750-200BL		ILD1750-750BL		ILD1710-1000 / -1000BL
ILD2300-2 / -2LL / -2BL		ILD2300-200		ILD1750-500BL
ILD2300-5 / -5BL		ILD2300-300		ILD1750-750BL
ILD2300-10 / -10LL / -10BL		ILD2310-10		ILD2300-200
ILD2300-20 / -20LL		ILD2310-20		ILD2300-300
ILD2300-50 / -50LL		ILD2310-40		ILD2310-10
ILD2300-100				ILD2310-20
				ILD2310-40
				ILD2310-50BL

Protective housing SGHF ILD1900				
Compact protective housing which is simply attached to the sensor. The protective housing has an air purge for cleaning the protective windows.				
Suitable for				
ILD1900-6 / -6LL				
ILD1900-10 / -10LL				
ILD1900-25 / -25LL				
ILD1900-50 / -50LL				
ILD1900-100				
ILD1900-200				
ILD1900-500				

sensorTOOL

The Micro-Epsilon sensorTOOL is a powerful software that is used to operate one or more optoNCDT sensors. The sensorTOOL can be used to access the sensor connected to the PC, display its complete data stream and save it in a file (in Excelcompatible CSV format). The sensor is configured via its web interface.



Free download

All software tools, drivers and documented driver DLL for easy integration of the sensors into existing or internally-generated software are available free of charge under www.micro-epsilon.de/download

Sensors and Systems from Micro-Epsilon



Sensors and systems for displacement, distance and position



Optical micrometers and fiber optics, measuring and test amplifiers



Sensors and measurement devices for non-contact temperature measurement



Color recognition sensors, LED analyzers and inline color spectrometers



Measuring and inspection systems for metal strips, plastics and rubber



3D measurement technology for dimensional testing and surface inspection



MICRO-EPSILON Headquarters Koenigbacher Str. 15 · 94496 Ortenburg / Germany Tel. +49 (0) 8542 / 168-0 · Fax +49 (0) 8542 / 168-90 info@micro-epsilon.com · www.micro-epsilon.com